The European Research Council

ERC Starting Grants 2022

Final statistics on funded proposals



Established by the European Commission



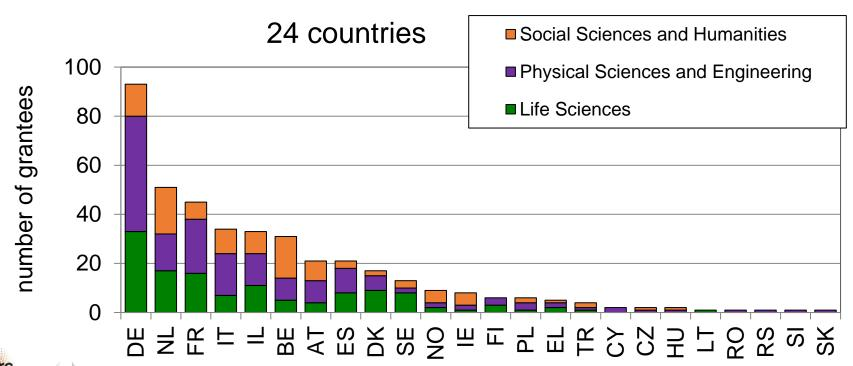
Submitted and Selected Proposals by Domain

	Submitted Proposals	Funded Proposals
Life Sciences	860	129
Physical Sciences and Engineering	1224	171
Social Sciences and Humanities	848	108
Total	2932	408
Success rate ~ 13.9 %		





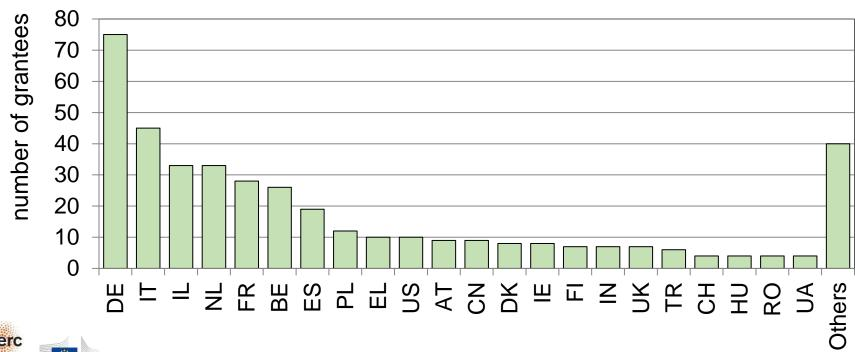
Grantees by Country of Host Institution and Domain Total 408 grants





Grantees by nationality
Total 408 grants

46 nationalities

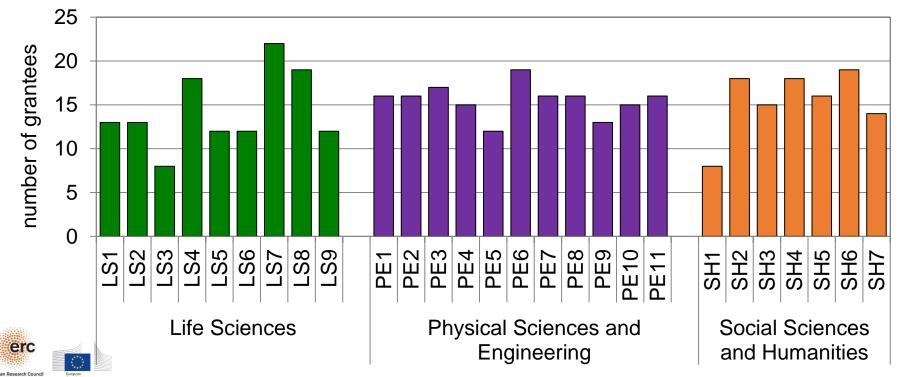




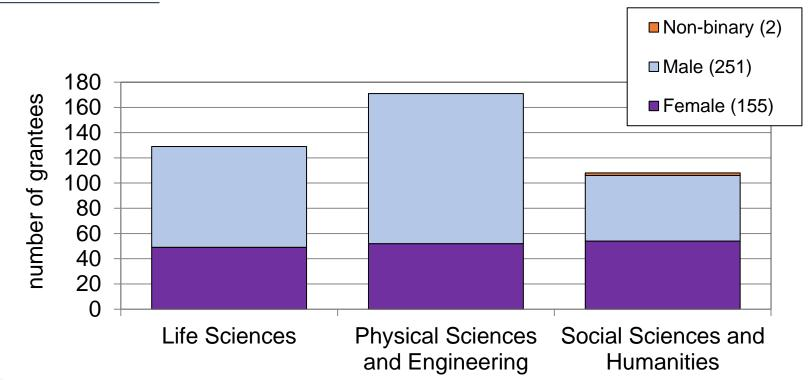


Grantees by evaluation panel Total 408 grants

NB: The budget allocated to each Panel is in proportion to the requested budget of the proposals allocated to the Panel in order to ensure similar success rate across all Panels. The difference in the number of funded Pls per Panel reflects the difference of submitted proposals to the Panel.



Grantees by gender and domain Total 408 grants







Annex I - ERC panel structure 2022

Life Sciences

LS1 Molecules of Life: Biological Mechanisms, Structures and Functions

LS2 Integrative Biology: From Genes and Genomes to Systems

LS3 Cellular, Developmental and Regenerative Biology

LS4 Physiology in Health, Disease and Ageing

LS5 Neuroscience and Disorders of the Nervous System

LS6 Immunity, Infection and Immunotherapy

LS7 Prevention, Diagnosis and Treatment of Human Diseases

LS8 Environmental Biology, Ecology and Evolution

LS9 Biotechnology and Biosystems Engineering

Social Sciences and Humanities

SH1 Individuals, Markets and Organisations

SH2 Institutions, Governance and Legal Systems

SH3 The Social World and its Diversity

SH4 The Human Mind and its Complexity

SH5 Cultures and Cultural Production

SH6 The Study of the Human Past

SH7 Human Mobility, Environment, and Space

Physical Sciences and Engineering

PE1 Mathematics

PE2 Fundamental Constituents of Matter

PE3 Condensed Matter Physics

PE4 Physical and Analytical Chemical Sciences

PE5 Synthetic Chemistry and Materials

PE6 Computer Science and Informatics

PE7 Systems and Communication Engineering

PE8 Products and Processes Engineering

PE9 Universe Sciences

PE10 Earth System Science

PE11 Materials Engineering





Annex II - Country codes

LO MICHIDEI Otal	.03
AT	Austria
BE	Belgium
BG	Bulgaria
CY	Cyprus
CZ	Czech Republic
DE	Germany
DK	Denmark
EE	Estonia
EL	Greece
ES	Spain
FI	Finland
FR	France
HR	Croatia
HU	Hungary
IE	Ireland
IT	Italy
LT	Lithuania
LU	Luxembourg
LV	Latvia
MT	Malta
NL	Netherlands
PL	Poland
PT	Portugal
RO	Romania
SE	Sweden
SI	Slovenia
SK	Slovakia

Other Countries and territories by Host or Nationality

AR	Argentina
AU	Australia
BR	Brazil
CA	Canada
CH	Switzerland
CN	China
CO	Colombia
EG	Egypt
ID	Indonesia
IL	Israel
IN	India
KR	Korea
MN	Mongolia
MX	Mexico
NO	Norway
NP	Nepal
RS	Serbia
RU	Russia
TR	Turkiye
UA	Ukraine
UK	United Kingdom
US	United States
VE	Venezuela

